

Music Program Entrance Exam Information

Students who wish to enroll in one of MLC's music programs are asked to take an entrance exam. Once your application has been received and processed, the Music Office will send you information about the exam requirements. The instructions below will help you access the exam site on MLC's Moodle page.

Enrollment Instructions

- Click on the exam link from the Music Office.
- On the login page, enter the username and password for your MLC account. This is the same username and password as you've used on the MLC Portal to access your New Student Checklist and course scheduling tools.

MLC/WELS Online Learning


Username

Password

☐ Remember username

Log in

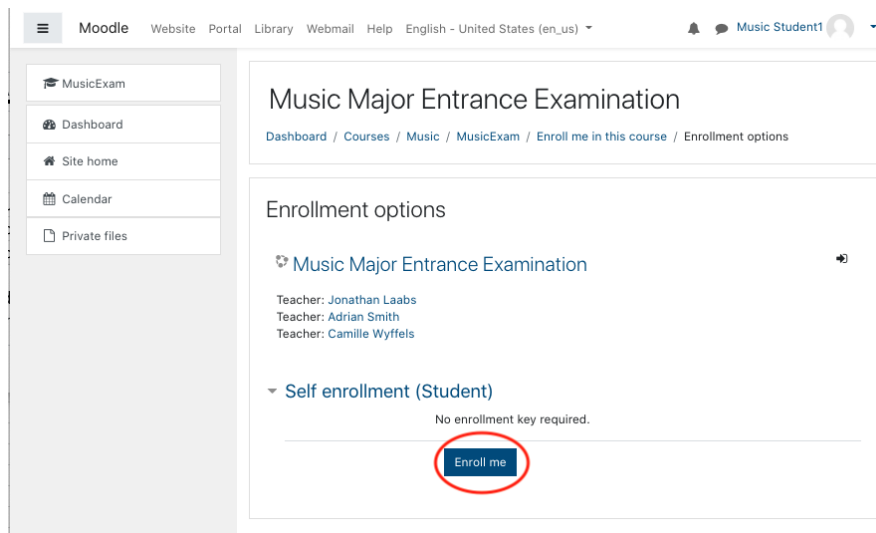
[Forgotten your username or password?](#)

Cookies must be enabled in your browser 

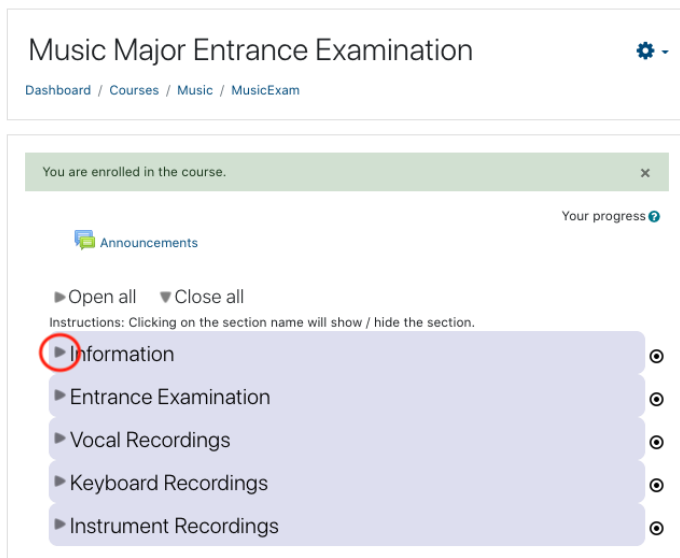
Is this your first time here?

If you are having problems accessing your account in Moodle, or if your password recently expired and you were not able to change it, please contact MLC Network Services Help Desk at (507) 233-9100 during normal business hours (8:00 a.m. - 4:30 p.m. Monday - Friday) or by email at support@mlc-wels.edu. All password changes need to be made via the [MLC Self Service Password Reset](#) site and not directly from Moodle. To view final grades and other information you can visit the [MLC Portal](#).

- Click the blue **Enroll me** button at the bottom of the screen.
 - *If you do not see this button, go back to the email from the Music Office and click on the exam link again.*



- Follow the directions from the Music Office to access the exam and upload your needed recordings. Click on the grey arrows in front of each section title to expand the sections.



Getting Help

- For questions about your username and password, please see the [MLC Accounts page](#).
- For questions about the exam and recordings, please contact the [Music Office](#).

Revision #2

Created 17 November 2020 16:36:31 by Rachel Feld

Updated 17 November 2020 17:14:54 by Rachel Feld